VISOR[®] Code Reader

In a class of its own.



VISOR[®] Code Reader V20-CR-P2-R12

- Professional version for detecting 1D/2D codes, objects and for optical character reading with OCR
- Megapixel resolution
- Rapidly detects as many jobs and detectors as desired
- Has position tracking
- Reads several different types of codes in one reading pass
- >> Page 126

V10-CR-S1-R12

- Standard version for detecting
 1D/2D codes
- Maximum of 8 inspection tasks with one evaluation each (maximum of 5 identical types of code per reading)
 > Page 132

The VISOR® Code Reader from SensoPart easily reads bar codes of numerous types as well as printed and directly marked data matrix codes according to the ECC200 standard, regardless of the carrier materials (metal, plastic, paper, glass). The sensor even easily deciphers skewed or distorted codes, or those attached to convex, reflective or transparent surfaces.

Built-in early warning system: the VISOR® Code Reader evaluates the quality of your printed and directly marked data matrix codes on the basis of standardised quality parameters according to ISO and AIM standards.

HIGHLIGHTS OF VISOR® CODE READER

- Reliably reads bar codes as well as printed and directly marked data matrix codes, and even several codes simultaneously and mixed 1D/2D codes
- Supplementary object detection for features other than codes
- Evaluation of quality parameters according to ISO/IEC 15415 and AIM DPM 2006
- Flexible definition of output data (header, trailer, net data)
- String comparision with message via the digital switching output
- Support of EtherNet/IP and DHCP
- · Comprehensive possibilities for archiving pictures and data
- Reading of optical characters with OCR



Applications

- Product labelling and identification
- Automated product tracking
- Product picking, quality assurance

Sectors

- Automotive and supplier industries
- Food and beverages industries
- Pharmaceutical and cosmetics industries
- Packaging industry and logistics
- Laboratory automation
- Solar industry

made in Germany

5



Printed bar codes



Laser-printed codes on plastic



Codes on glass



A lot of information in a small space: up to 2,334 ASCII symbols (7 bit) or 3,116 digits can be coded with an ECC-200 data matrix code.

VISOR® Code Reader – Product Overview					
	Product variants	Resolution	Focal length	Integrated illumination	Page
V20-CR-A2-xxx	Advanced	1280 × 1024 pixels	12 mm	White, red or infrared LEDs	122
V20-CR-A2-xxx	Advanced	1280 × 1024 pixels	C-mount	None	124
V20-CR-P2-xxx	Professional	1280 × 1024 pixels	12 mm	White, red or infrared LEDs	126
V20-CR-P2-xxx	Professional	1280 × 1024 pixels	C-mount	None	128
V10-CR-S1-xxx	Standard	736 x 480 pixels	6 mm	White, red or infrared LEDs	130
V10-CR-S1-xxx	Standard	736 x 480 pixels	12 mm	White, red or infrared LEDs	132
V10-CR-A1-xxx	Advanced	736 x 480 pixels	6 mm	White, red or infrared LEDs	134
V10-CR-A1-xxx	Advanced	736 x 480 pixels	12 mm	White, red or infrared LEDs	136
V10-CR-A1-xxx	Advanced	736 x 480 pixels	25 mm	White, red or infrared LEDs	138
V10-CR-A1-xxx	Advanced	736 x 480 pixels	C-mount	None	140

The VISOR[®] Code Reader reads whatever's printed, dot peened and lasered.

System description

With its integrated object detection, the VISOR® Code Reader is unique in its price segment. The compact sensor reads conventional 1D bar codes, 2D data matrix codes and now also optical characters (OCR). It also has four detectors for object detection (pattern comparison, brightness, grey level and contrast), with which other object features – for example, stamps or logos – can be evaluated in a single reading pass. Codes and object features are even reliably detected with deviations from the taughtin position – using position tracking (optionally activated).

A special image filter with expanded setting options guarantees excellent reading performance even under difficult reading conditions. The test results can largely be evaluated within the sensor itself – with the option of string comparison or regular printouts – so that there is no need for a PLC or PC connection in many cases. If, however, this proves necessary, it can be easily and flexibly connected using freely available PLC function blocks for Siemens S7, Codesys and Allen Bradley.


With integrated quality parameters complying with ISO and AIM standards, the VISOR[®] Code Reader also permits the informative evaluation of printed and directly marked 1D and 2D codes. Integrated red, infrared or white light variants provide maximum functional reliability through optimum code illumination.

In addition, the robust, compact and industry-oriented housings guarantee reliability even where space is restricted. Integrated 6 mm or 12 mm optics or C-mount devices also save effort and costs through their optimum adaptation to the most varied of code sizes and operating distances. The new V20 variants also offer a resolution of 1.3 megapixels for particularly small codes or large search areas.

VISOR[®] Code Reader product variants

Features/sensors	Standard	Advanced	Professional
Functions			
V10 resolution in pixels	736 x 480	736 × 480	_
V20 resolution in pixels	_	1280 × 1024	1280 × 1024
Image rate per second V10 V20	50 -	50 40	- 40
Number of jobs detectors	8 1	max. 255 max. 255	max. 255 max. 255
Position tracking	_	✓	✓
Pattern comparison (X-,Y-translation)	-	✓	✓
Grey threshold	_	\checkmark	\checkmark
Contrast	_	\checkmark	\checkmark
Brightness	_	\checkmark	\checkmark
Data code	✓	✓	\checkmark
Bar code	✓	\checkmark	\checkmark
OCR	_	_	· ✓
Freeform Tool	_	\checkmark	✓
		(not with data codes and bar codes	(not with data codes, bar codes and OCR)
Interfaces			
Inputs outputs	2 4	2 4	2 4
Freely definable switching outputs/inputs, PNP or NPN	2	4	4
Encoder input	_	\checkmark	\checkmark
I/O expansion	- ✓	\checkmark	\checkmark
RS422 RS232	$\checkmark \mid \checkmark$	$\checkmark \mid \checkmark$	$\checkmark \mid \checkmark$
Ethernet / data transmission	✓	✓	✓
EtherNet / IP	✓	✓	✓
PROFIBUS interface connection	✓	✓	✓
Lens			
V10: integrated 6 mm 12 mm 25 mm	✓ ✓ -	$\checkmark \checkmark \checkmark$	-
V20: integrated 12 mm	_	✓	✓
C-mount	-	✓	✓
Operation / visualisation			
Viewer software with user guidance	√	√	\checkmark
Hierarchised user rights	✓	✓	✓

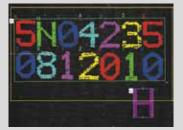





Dot peened code on rough substrate Code is made legible by powerful reading algorithm. Presence of the nailed imprint in plain text can be checked using object detection.



Low-contrast code Code is made legible through high tolerance – also towards weakly contrasting codes.



Optical character reading Dot matrix printing can also be read with OCR



Code with small "quiet zone" Even codes with a small quiet zone or damaged finder pattern can be read.



Code reading on solar cells Even extremely small codes (e.g. on silicon solar cells) or highly reflective codes (e.g. on thin-layer solar cells) can be read.



Printed codes on pharmaceutical packaging

ECC200 or bar codes (e.g. EAN 13) can be searched for simultaneously. In addition to code reading, the presence of optical characters can also be checked using object detection.

Special features of the VISOR® Code Reader

- Can be used for all common 2D codes (e.g. ECC 200 data matrix) and common 1D bar codes
- Optimum cost-effectiveness through combination of two functions in one device: code reading and object detection
- High operating dependability through reliable detection of even poorly readable codes under difficult ambient conditions
- Flexible and simple connection to PC and PLC environments due to comprehensive possibilities for archiving pictures and read results, as well as freely available PLC function blocks for Siemens S7, Codesys and Allen Bradley
- Very high flexibility, e.g. also due to reading several similar or different codes in one reading pass
- Reading of optical characters with OCR based on neuronal networks, particularly suitable for point printing

VISOR[®]V20 Code Reader

Advanced vision sensor for code reading with object detection, 12 mm



PRODUCT HIGHLIGHTS

- Can be used for all common 2D codes (ECC 200 data matrix) and common 1D bar codes
- Combination of two functions in one device: code reading and object detection
- Reliable detection of even poorly readable codes under difficult ambient conditions
- Comprehensive tools for flexible and easy connection to PC and PLC environments
- Reading of several similar or differing types of codes in one reading pass

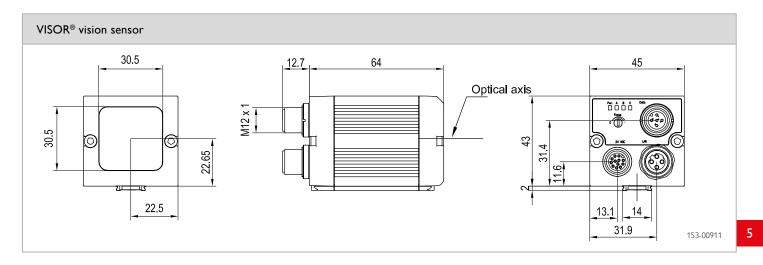
Optical data		Functions		
Resolution	1280 x 1024 pixels	Number of jobs / detectors	max. 255 / max. 255	
CMOS	1/1.8", monochrome	Detectors	Pattern comparison, contrast, brightness,	
Integrated lens, focal length	12 mm, adjustable focal position		grey level, bar code, data code	
Adjustment range	30 mm to infinity	Properties	X/Y position tracking; pattern comparison:	
Integrated illumination	White, red, infrared, UV LEDs		teach-in and pattern detection; grey level,	
Minimum field of view, X x Y			brightness: evaluation of brightness; contrast: evaluation of contrast; bar code: reading of 1D bar codes, EAN, UPC, RSS, 2/5 Interleaved, 2/5 Industrial, Code 39, Code 93, Code 128, GS1, Pharmacode, Codabar; data code: reading of 2D codes: ECC200, QR code, PDF 417	
		Typical cycle time ²	Typ. 20 ms pattern comparison; typ. 2 ms bright- ness; typ. 2 ms contrast; typ. 2 ms grey level; typ. 30 ms bar code; typ. 40 ms data code	
Electrical data		Mechanical data		
Operating voltage, +U _R	18 26.4V DC ¹	Dimensions	$65 \times 45 \times 45$ mm ³ (without plug)	
Current consumption	≤ 120 mA	Enclosure rating	IP 67	
(without illumination and I/O)		Material, housing	Aluminium, plastic	
Current consumption (without I/O)	≤ 200 mA	Material, front screen	Plastic	
Protective circuits	Reverse-polarity protection, $U_{\rm B}$ /	Ambient temperature: operation Ambient temperature: storage Weight Plug connection	0 +50 °C ³	
	short-circuit protection of all outputs		-20 +60 °C ³	
Power On Delay	Ca. 13 s after Power on		Ca. 160 g	
Outputs	PNP / NPN (switchable)		Power and I/O M12 12-pin	
Max. output current (per output)	50 mA, 100 mA (pin 12)		Ethernet M12 4-pin	
Inputs	$\frac{PNP}{NPN High} > U_{B} - 1 V, Low < 3 V$		Data M12 5-pin	
Input resistance	> 20 kΩ	Vibration and impact resistance	EN 60947-5-2	
Encoder input	High > 4V			
Interfaces	Ethernet (LAN), RS422, RS232, EtherNet/IP			
Inputs/outputs	2 inputs, 4 outputs, 4 selectable inputs/outputs			

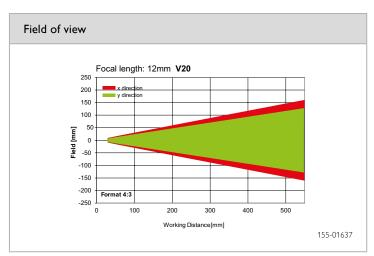
¹ Max. ripple $< 5 V_{ss}$ ² with VGA-resolution (640 x 480 pixels)

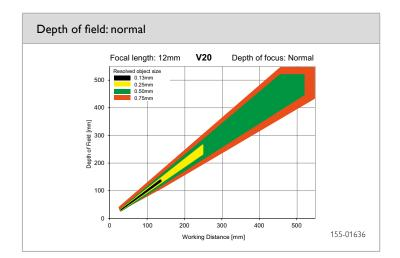
³ 80 % air humidity, non-condensing

Illumination	Part number	Article number
White	V20-CR-A2-W12	536-91001
Red	V20-CR-A2-R12	536-91002
Infrared	V20-CR-A2-I12	536-91003
UV	V20-CR-A2-U12	536-91019









Accessories	
Connection cables	From Page A-32
Illumination	From Page A-25
Brackets	From Page A-4
Interface accessories	From Page A-36

VISOR[®] V20 Code Reader

Advanced vision sensor for code reading with object detection, C-mount





PRODUCT HIGHLIGHTS

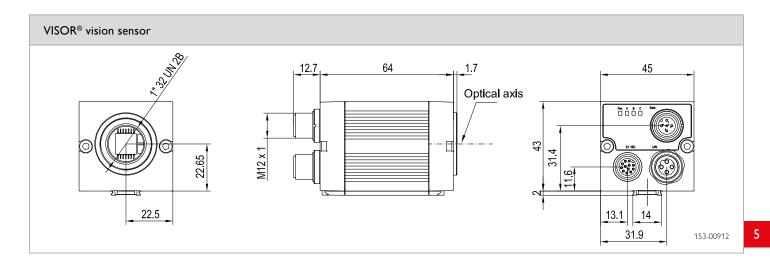
- Can be used for all common 2D codes (ECC 200 data matrix) and common 1D bar codes
- Combination of two functions in one device: code reading and object detection
- Reliable detection of even poorly readable codes under difficult ambient conditions
- Comprehensive tools for flexible and easy connection to PC and PLC environments
- Reading of several similar or differing types of codes in one reading pass

Optical data		Functions		
Resolution	1280 x 1024 pixels	Number of jobs / detectors	max. 255 / max. 255	
CMOS	1/1.8", monochrome	Detectors	Pattern comparison, contrast, brightness,	
Integrated lens, focal length	C-mount		grey level, bar code, data code	
Adjustment range	Dependent on lens	Properties	X/Y position tracking; pattern comparison:	
Integrated illumination	None		teach-in and pattern detection; grey level, brightness: evaluation of brightness; contrast:	
Minimum field of view, X x Y	Dependent on lens		evaluation of contrast; bar code: reading of 1D bar codes, EAN, UPC, RSS, 2/5 Interleaved, 2/5 Industrial, Code 39, Code 93, Code 128, GS1, Pharmacode, Codabar; data code: reading of 2D codes: ECC200, QR code, PDF 417	
		Typical cycle time ²	Typ. 20 ms pattern comparison; typ. 2 ms bright- ness; typ. 2 ms contrast; typ. 2 ms grey level; typ. 30 ms bar code; typ. 40 ms data code	
Electrical data		Mechanical data		
Operating voltage, +U _B	18 26.4V DC ¹	Dimensions	$65 \times 45 \times 45 \text{ mm}^3$ (without plug)	
Current consumption	≤ 120 mA	Enclosure rating	IP 65 ³	
(without illumination and I/O)		Material, housing	Aluminium, plastic	
Current consumption (without I/O)	≤ 200 mA	Material, front screen	Plastic	
Protective circuits	Reverse-polarity protection, $U_{\rm B}$ /	Ambient temperature: operation	0 +50 °C ⁴	
	short-circuit protection of all outputs	Ambient temperature: storage	-20 +60 °C4	
Power On Delay	Ca. 13 s after Power on	Weight	Ca. 160 g	
Outputs	PNP / NPN (switchable)	Plug connection	Power and I/O M12 12-pin	
Max. output current (per output)	50 mA, 100 mA (pin 12)		Ethernet M12 4-pin	
Inputs	$\frac{\text{PNP/NPN High} > U_{B}-1 \text{ V, Low} < 3 \text{ V}}{1 \text{ V, Low}}$		Data M12 5-pin	
Input resistance	> 20 kΩ	Vibration and impact resistance	EN 60947-5-2	
Encoder input	High > 4V			
Interfaces	Ethernet (LAN), RS422, RS232, EtherNet/IP			
Inputs/outputs	2 inputs, 4 outputs, 4 selectable inputs/outputs			

¹ Max.ripple < 5 V_{ss} ² With VGA-resolution (640 x 480 Pixel) ³ With LPT45 C-mount protective casing ⁴ 80 % air humidity, non-condensing

Part number	Article number
V20-CR-A2-C	536-91000







	LO C 8	LO C 12	LO C 16	LO C 25	LO C 50
Focal length	8 mm	12 mm	16 mm	25 mm	50 mm
Article number	526-51513	526-51514	526-51515	526-51516	526-51113

Accessories		
Connection cables	From Page A-32	
Illumination	From Page A-25	
Lenses	From Page A-23	
Brackets	From Page A-4	
Interface accessories	From Page A-36	

Professional vision sensor for code reading, object detection and OCR, 12 mm



PRODUCT HIGHLIGHTS

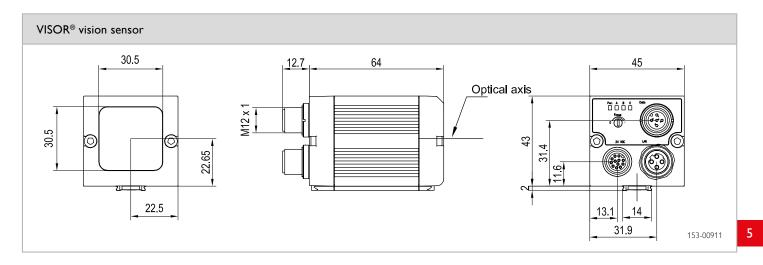
- Can be used for all common 2D codes (ECC 200 data matrix) and common 1D bar codes
- Combination of two functions in one device: code reading and object detection
- Reliable detection of even poorly readable codes under difficult ambient conditions
- Comprehensive tools for flexible and easy connection to PC and PLC environments
- Reading of several similar or differing types of codes in one reading pass
- Reading of optical characters with OCR

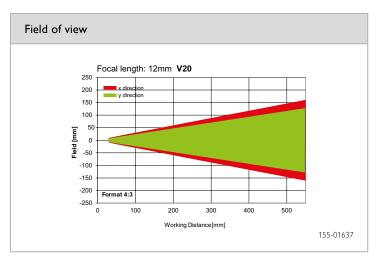
Optical data		Functions	
Resolution	1280 x 1024 pixels	Number of jobs / detectors	max. 255 / max. 255
CMOS	1/1.8", monochrome	Detectors	Pattern comparison, contrast, brightness,
Integrated lens, focal length	12 mm, adjustable focal position		grey level, bar code, data code, OCR
Adjustment range	30 mm to infinity	Properties	X/Y position tracking; pattern comparison:
Integrated illumination	White, red, infrared LEDs		teach-in and pattern detection; grey level, brightness: evaluation of brightness; contrast:
Minimum field of view, X x Y	16 x 13 mm ²		evaluation of contrast; bar code: reading of 1D bar codes, EAN, UPC, RSS, 2/5 Interleaved, 2/5 Industrial, Code 39, Code 93, Code 128, GS1, Pharmacode, Codabar; data code: reading of 2D codes: ECC200, QR code, PDF 417; OCR: optical character reading
		Typical cycle time ²	Typ. 20 ms pattern comparison; typ. 2 ms bright- ness; typ. 2 ms contrast; typ. 2 ms grey level; typ. 30 ms bar code; typ. 40 ms data code; typ. 15 ms per character OCR
Electrical data		Mechanical data	
Operating voltage, +U _B	18 26.4V DC ¹	Dimensions	$65 \times 45 \times 45 \text{ mm}^3$ (without plug)
Current consumption	≤ 120 mA	Enclosure rating	IP 67
(without illumination and I/O)		Material, housing	Aluminium, plastic
Current consumption (without I/O)	≤ 200 mA	Material, front screen	Plastic
Protective circuits	Reverse-polarity protection, U _B / short-circuit protection of all outputs	Ambient temperature: operation	0 +50 °C ³
Power On Delay	Ca. 13 s after Power on	Ambient temperature: storage	-20 +60 °C ³
Outputs	PNP / NPN (switchable)	Weight	Ca. 160 g
Max. output current (per output)	50 mA, 100 mA (pin 12)	Plug connection	Power and I/O M12 12-pin
Inputs	$\frac{50 \text{ mA, 100 mA (pin 12)}}{\text{PNP/NPN High > U_{s}-1 \text{ V, Low < 3 V}}$		Ethernet M12 4-pin Data M12 5-pin
Input resistance	$> 20 k\Omega$	Vibration and impact resistance	EN 60947-5-2
Encoder input	- 20 KS2 High > 4V		LIN 60747-3-2
Interfaces	Ethernet (LAN), RS422, RS232, EtherNet/IP		
Inputs/outputs	2 inputs, 4 outputs, 4 selectable inputs/outputs		

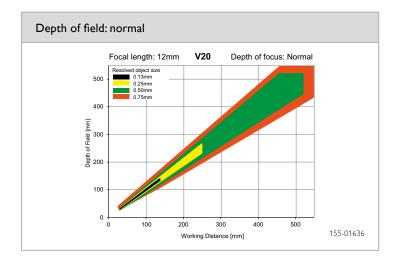
 1 Max. ripple < 5 V_{ss} 2 With VGA-resolution (640 × 480 Pixel) 3 80 % air humidity, non-condensing

Illumination	Part number	Article number	
White	V20-CR-P2-W12	536-91005	
Red	V20-CR-P2-R12	536-91006	
Infrared	V20-CR-P2-I12	536-91007	









Accessories	
Connection cables	From Page A-32
Illumination	From Page A-25
Brackets	From Page A-4
Interface accessories	From Page A-36

Professional vision sensor for code reading, object detection and OCR, C-mount



PRODUCT HIGHLIGHTS

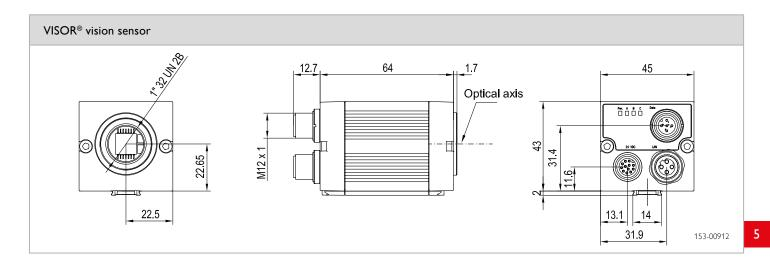
- Can be used for all common 2D codes (ECC 200 data matrix) and common 1D bar codes
- Combination of two functions in one device: code reading and object detection
- Reliable detection of even poorly readable codes under difficult ambient conditions
- Comprehensive tools for flexible and easy connection to PC and PLC environments
- Reading of several similar or differing types of codes in one reading pass
- Reading of optical characters with OCR

Optical data		Functions		
Resolution	1280 x 1024 pixels	Number of jobs / detectors	max. 255 / max. 255	
CMOS	1/1.8", monochrome	Detectors	Pattern comparison, contrast, brightness,	
Integrated lens, focal length	C-mount		grey level, bar code, data code, OCR	
Adjustment range	Dependent on lens	Properties	X/Y position tracking; pattern comparison:	
Integrated illumination	None		teach-in and pattern detection; grey level,	
Minimum field of view, X x Y	Dependent on lens		brightness: evaluation of brightness; contrast: evaluation of contrast; bar code: reading of 1D bar codes, EAN, UPC, RSS, 2/5 Interleaved, 2/5 Industrial, Code 39, Code 93, Code 128, GS1, Pharmacode, Codabar; data code: reading of 2D codes: ECC200, QR code, PDF 417; OCR: optical character reading	
		Typical cycle time ²	Typ. 20 ms pattern comparison; typ. 2 ms bright- ness; typ. 2 ms contrast; typ. 2 ms grey level; typ. 30 ms bar code; typ. 40 ms data code; typ. 15 ms per character OCR	
Electrical data		Mechanical data		
Operating voltage, +U _B	18 26.4V DC ¹	Dimensions	$65 \times 45 \times 45 \text{ mm}^3$ (without plug)	
Current consumption	≤ 120 mA	Enclosure rating	IP 65 ³	
(without illumination and I/O)		Material, housing	Aluminium, plastic	
Current consumption (without I/O)	≤ 200 mA	Material, front screen	Plastic	
Protective circuits	Reverse-polarity protection, U_{B} /	Ambient temperature: operation	0 +50 °C ⁴	
	short-circuit protection of all outputs	Ambient temperature: storage	-20 +60 °C ⁴	
Power On Delay	Ca. 13 s after Power on	Weight	Ca. 160 g	
Outputs Max. output current (per output)	PNP / NPN (switchable) 50 mA, 100 mA (pin 12)	Plug connection	Power and I/O M12 12-pin	
	$\frac{50 \text{ mA, 100 mA (pin 12)}}{\text{PNP/NPN High > U_{p}-1 V, Low < 3 V}}$		Ethernet M12 4-pin Data M12 5-pin	
Inputs Input resistance	$\frac{1}{20 \text{ k}\Omega} = 10, \text{ Low} < 30$	Vibration and impact resistance	EN 60947-5-2	
	20 KS2 High > 4V	Vibration and impact resistance	EIN 60947-3-2	
Encoder input Interfaces	0			
	Ethernet (LAN), RS422, RS232, EtherNet/IP			
Inputs/outputs	2 inputs, 4 outputs, 4 selectable inputs/outputs			

¹ Max.ripple < 5 V_{cc} ² With VGA-resolution (640 x 480 Pixel) ³ With LPT45 C-mount protective casing ⁴ 80 % air humidity, non-condensing

Part number	Article number
V20-CR-P2-C	536-91004







	LO C 8	LO C 12	LO C 16	LO C 25	LO C 50
Focal length	8 mm	12 mm	16 mm	25 mm	50 mm
Article number	526-51513	526-51514	526-51515	526-51516	526-51113

Accessories	
Connection cables	From Page A-32
Illumination	From Page A-25
Lenses	From Page A-23
Brackets	From Page A-4
Interface accessories	From Page A-36

Standard vision sensor for code reading, 6 mm



PRODUCT HIGHLIGHTS

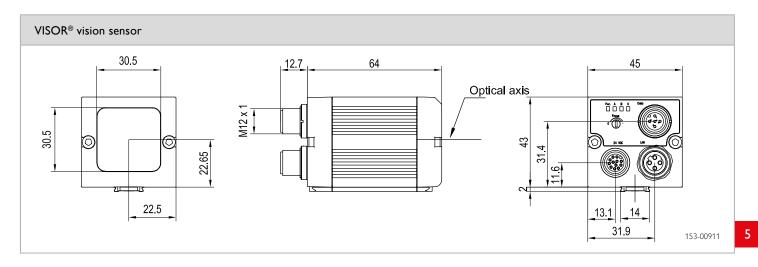
- Can be used for all common 2D codes (ECC 200 data matrix) and common 1D bar codes
- Reliable detection of even poorly readable codes under difficult ambient conditions
- Comprehensive tools for flexible and easy connection to PC and PLC environments

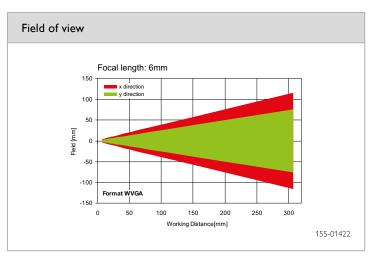
Optical data		Functions	
Resolution	736 x 480 pixels	Number of jobs / detectors	8 / 1
CMOS	1/3", monochrome	Detectors	Bar code / data code
Integrated lens, focal length	6 mm, adjustable focal position	Properties	UPC, RSS, 2/5 Interleaved,
Adjustment range	6 mm to infinity		2/5 Industrial, Code 39, Code 93, Code 128, GS1, Pharmacode,
Integrated illumination	White, red, infrared LEDs		Codabar; data code: reading of 2D
Minimum field of view, X × Y	5 x 4 mm ²		codes, ECC200, QR code, PDF 417
		Typical cycle time	Typ. 30 ms bar code Typ. 40 ms data code
Electrical data		Mechanical data	
Operating voltage, +U _B	18 26.4 V DC ¹	Dimensions	65 × 45 × 45 mm³ (without plug)
Current consumption	≤ 120 mA	Enclosure rating	IP 67
(without illumination and I/O)		Material, housing	Aluminium, plastic
Current consumption (without I/O)	≤ 200 mA	Material, front screen	Plastic
Protective circuits	Reverse-polarity protection, $U_{\rm B}$ /	Ambient temperature: operation	0 +50 °C ²
	short-circuit protection of all outputs	Ambient temperature: storage	-20 +60 °C ²
Power On Delay	Ca. 13 s after Power on	Weight	Ca. 160 g
Outputs	PNP / NPN (switchable)	Plug connection	Power and I/O M12, 12pin
Max. output current (per output)	50 mA, 100 mA (pin 12)	_	Ethernet M12, 4pin
Inputs	PNP/NPN High > U _B -1V, Low < 3V		Data M12, 5-pin
Input resistance	> 20 kOhm	Vibration and impact resistance	EN 60947-5-2
Interfaces	Ethernet (LAN), RS422, RS232, EtherNet/IP		
Inputs/outputs	2 inputs, 4 outputs, 2 selectable inputs/outputs		

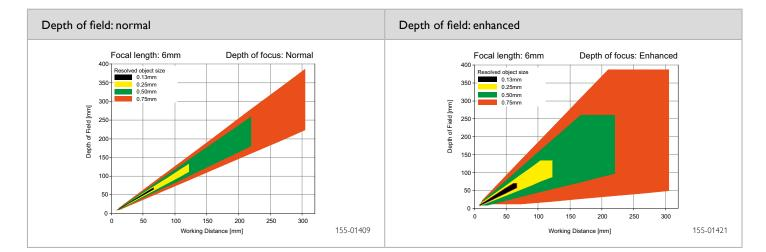
 1 Max, ripple $<5\,V_{ss}$ $^{-2}$ 80 % air humidity, non-condensing

Illumination	Depth of field	Part number	Article number
White	Normal	V10-CR-S1-W6	535-91034
White	Enhanced	V10-CR-S1-W6D	535-91036
Red	Normal	V10-CR-S1-R6	535-91038
Red	Enhanced	V10-CR-S1-R6D	535-91040
Infrared	Normal	V10-CR-S1-I6	535-91042
Infrared	Enhanced	V10-CR-S1-I6D	535-91044









Accessories	
Connection cables	From Page A-32
Illumination	From Page A-25
Brackets	From Page A-4
Interface accessories	From Page A-36

Standard vision sensor for code reading, 12 mm



PRODUCT HIGHLIGHTS

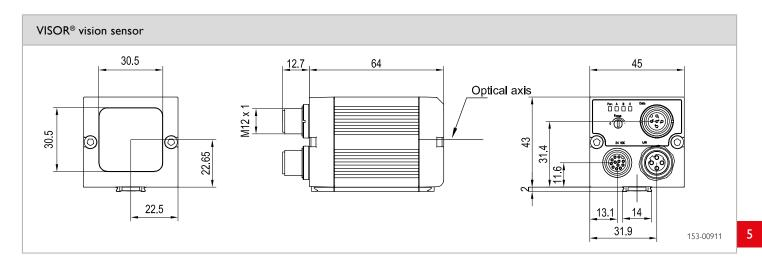
- Can be used for all common 2D codes (ECC 200 data matrix) and common 1D bar codes
- Reliable detection of even poorly readable codes under difficult ambient conditions
- Comprehensive tools for flexible and easy connection to PC and PLC environments

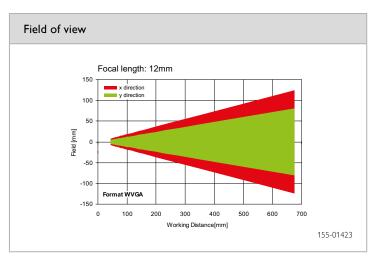
Optical data		Functions	
Resolution	736 x 480 pixels	Number of jobs / detectors	8 / 1
CMOS	1/3", monochrome	Detectors	Bar code / data code
Integrated lens, focal length	12 mm, adjustable focal position	Properties	Bar code: reading of 1D bar codes,
Adjustment range	30 mm to infinity		EAN, UPC, RSS, 2/5 Interleaved,
Integrated illumination	White, red, infrared LEDs		2/5 Industrial, Code 39, Code 93, Code 128, GS1, Pharmacode,
Minimum field of view, X x Y	8 x 6 mm ²	_	Code 128, GS1, Pharmacode, Codabar; data code: reading of 2D codes, ECC200, QR code, PDF 417
		Typical cycle time	Typ. 30 ms bar code Typ. 40 ms data code
Electrical data		Mechanical data	
Operating voltage, +U _B	18 26.4V DC ¹	Dimensions	$65 \times 45 \times 45$ mm ³ (without plug)
Current consumption	≤ 120 mA	Enclosure rating	IP 67
(without illumination and I/O)		Material, housing	Aluminium, plastic
Current consumption (without I/O)	≤ 200 mA	Material, front screen	Plastic
Protective circuits	Reverse-polarity protection, $U_{\rm B}$ /	Ambient temperature: operation	0 +50 °C ²
	short-circuit protection of all outputs	Ambient temperature: storage	-20 +60 °C ²
Power On Delay	Ca. 13 s after Power on	Weight	Ca. 160 g
Outputs	PNP / NPN (switchable)	Plug connection	Supply and I/O M12, 12-pin
Max. output current (per output)	50 mA, 100 mA (pin 12)	_	Ethernet M12, 4-pin
Inputs	PNP/NPN High > $U_{\rm B}$ -1 V, Low < 3 V		Data M12, 5-pin
Input resistance	> 20 kOhm	Vibration and impact resistance	EN 60947-5-2
Interfaces	Ethernet (LAN), RS422, RS232, EtherNet/IP		
Inputs/outputs	2 inputs, 4 outputs, 2 selectable inputs/outputs		

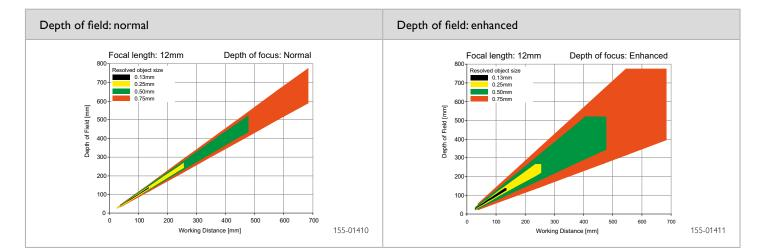
 1 Max, ripple < 5 V_{ss} 2 80 % air humidity, non-condensing

Illumination	Depth of field	Part number	Article number
White	Normal	V10-CR-S1-W12	535-91035
White	Enhanced	V10-CR-S1-W12D	535-91037
Red	Normal	V10-CR-S1-R12	535-91039
Red	Enhanced	V10-CR-S1-R12D	535-91041
Infrared	Normal	V10-CR-S1-I12	535-91043
Infrared	Enhanced	V10-CR-S1-I12D	535-91045









Accessories	
Connection cables	From Page A-32
Illumination	From Page A-25
Brackets	From Page A-4
Interface accessories	From Page A-36

VISOR[®] V10 Code Reader

Advanced vision sensor for code reading with object detection, 6 mm



PRODUCT HIGHLIGHTS

- Can be used for all common 2D codes (ECC 200 data matrix) and common 1D bar codes
- Combination of two functions in one device: code reading and object detection
- Reliable detection of even poorly readable codes under difficult ambient conditions
- Comprehensive tools for flexible and easy connection to PC and PLC environments
- Reading of several similar or differing types of codes in one reading pass

Optical data		Functions		
Resolution	736 x 480 pixels	Number of jobs / detectors	max. 255 / max. 255	
CMOS	1/3'', monochrome	Detectors	Pattern comparison, contrast, brightness,	
Integrated lens, focal length	6 mm, adjustable focal position		grey level, bar code, data code	
Adjustment range	6 mm to infinity	Properties	X/Y position tracking; pattern comparison:	
Integrated illumination	White, red, infrared LEDs		teach-in and pattern detection; grey level, brightness: evaluation of brightness; contrast:	
Minimum field of view, X x Y	5 x 4 mm ²		evaluation of contrasts; bar code: reading of 1D bar codes, EAN, UPC, RSS, 2/5 Interleaved, 2/5 Industrial, Code 39, Code 93, Code 128, GS1, Pharmacode, Codabar; data code: reading of 2D codes, ECC200, QR code, PDF 417	
		Typical cycle time	Typ. 20 ms pattern comparison; typ. 2 ms bright- ness; typ. 2 ms contrast; typ. 2 ms grey level; typ. 30 ms bar code; typ. 40 ms data code	
Electrical data		Mechanical data		
Operating voltage, +U _B	18 26.4V DC ¹	Dimensions	65 x 45 x 45 mm³ (without plug)	
Current consumption	≤ 120 mA	Enclosure rating	IP 67	
(without illumination and I/O)		Material, housing	Aluminium, plastic	
Current consumption (without I/O)	≤ 200 mA	Material, front screen	Plastic	
Protective circuits	Reverse-polarity protection, $U_{_B}$ /	Ambient temperature: operation	0 +50 °C ²	
	short-circuit protection of all outputs	Ambient temperature: storage	-20 +60 °C ²	
Power On Delay	Ca. 13 s after Power on	Weight	Ca. 160 g	
Outputs	PNP / NPN (switchable)	Plug connection	Supply and I/O M12, 12-pin	
Max. output current (per output)	50 mA, 100 mA (pin 12)		Ethernet M12, 4-pin	
Inputs	$\frac{\text{PNP/NPN High} > U_{B}-1 \text{ V, Low} < 3 \text{ V}}{2 \times 20 \text{ J} \text{ O}}$		Data M12, 5-pin	
Input resistance	> 20 kOhm	Vibration and impact resistance	EN 60947-5-2	
Encoder input Interfaces	High > 4 V Ethernet (LAN), RS422, RS232, EtherNet/IP			
Inputs/outputs	2 inputs, 4 outputs, 4 selectable inputs/outputs			

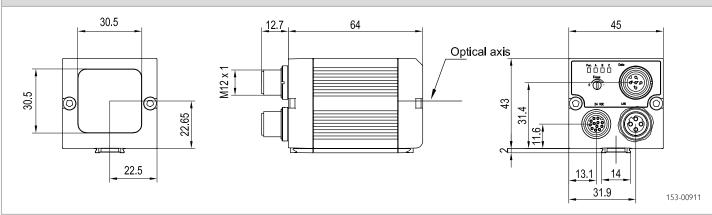
 1 Max, ripple $< 5\,V_{_{\rm SS}}$ $^{-2}$ 80 % air humidity, non-condensing

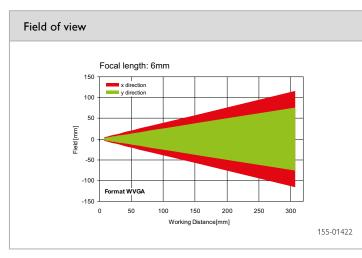
Illumination	Depth of field	Part number	Article number
White	Normal	V10-CR-A1-W6	535-91021
White	Enhanced	V10-CR-A1-W6D	535-91023
Red	Normal	V10-CR-A1-R6	535-91025
Red	Enhanced	V10-CR-A1-R6D	535-91027

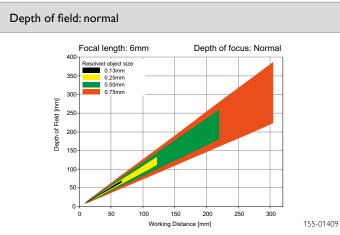


Illumination	Depth of field	Part number	Article number
Infrared	Normal	V10-CR-A1-I6	535-91029
Infrared	Enhanced	V10-CR-A1-I6D	535-91031

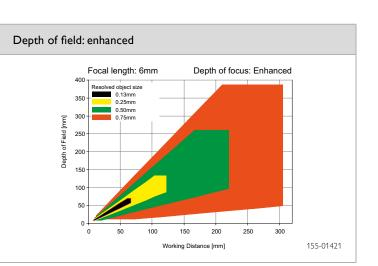
VISOR[®] vision sensor







Accessories	
Connection cables	From Page A-32
Illumination	From Page A-25
Brackets	From Page A-4
Interface accessories	From Page A-36



Version: 10/2013. Subject to changes; diagrams similar

VISOR[®] V10 Code Reader

Advanced vision sensor for code reading with object detection, 12 mm



PRODUCT HIGHLIGHTS

- Can be used for all common 2D codes (ECC 200 data matrix) and common 1D bar codes
- Combination of two functions in one device: code reading and object detection
- Reliable detection of even poorly readable codes under difficult ambient conditions
- Comprehensive tools for flexible and easy connection to PC and PLC environments
- Reading of several similar or differing types of codes in one reading pass

Optical data		Functions		
Resolution	736 x 480 pixels	Number of jobs / detectors	max. 255 / max. 255	
CMOS	1/3", monochrome	Detectors	Pattern comparison, contrast, brightness,	
Integrated lens, focal length	12 mm, adjustable focal position		grey level, bar code, data code	
Adjustment range	30 mm to infinity	Properties	X/Y position tracking; pattern comparison:	
Integrated illumination	White, red, infrared LEDs		teach-in and pattern detection; grey level, brightness: evaluation of brightness; contrast:	
Minimum field of view, X x Y	8 x 6 mm ²		evaluation of contrast; bar code: reading of 1D bar codes, EAN, UPC, RSS, 2/5 Interleaved, 2/5 Industrial, Code 39, Code 93, Code 128, GS1, Pharmacode, Codabar; data code: reading of 2D codes: ECC200, QR code, PDF 417	
		Typical cycle time	Typ. 20 ms pattern comparison; typ. 2 ms bright- ness; typ. 2 ms contrast; typ. 2 ms grey level; typ. 30 ms bar code; typ. 40 ms data code	
Electrical data		Mechanical data		
Operating voltage, +U _R	18 26.4 V DC ¹	Dimensions	$65 \times 45 \times 45$ mm ³ (without plug)	
Current consumption	≤ 120 mA	Enclosure rating	IP 67	
(without illumination and I/O)		Material, housing	Aluminium, plastic	
Current consumption (without I/O)	≤ 200 mA	Material, front screen	Plastic	
Protective circuits	Reverse-polarity protection, $U_{\rm B}$ /	Ambient temperature: operation	0 +50 °C ²	
	short-circuit protection of all outputs	Ambient temperature: storage	-20 +60 °C ²	
Power On Delay	Ca. 13 s after Power on	Weight	Ca. 160 g	
Outputs	PNP / NPN (switchable)	Plug connection	Supply and I/O M12, 12-pin	
Max. output current (per output)	50 mA, 100 mA (pin 12)		Ethernet M12, 4-pin	
Inputs	$\frac{\text{PNP/NPN High} > U_{B} - 1 \text{ V, Low} < 3 \text{ V}}{> 20 \text{ k/O} \text{ transformed and }}$		Data M12, 5-pin	
Input resistance	> 20 kOhm High > 4V	Vibration and impact resistance	EN 60947-5-2	
Encoder input Interfaces	Hign > 4 V Ethernet (LAN), RS422, RS232 EtherNet/IP			
Inputs/outputs	2 inputs, 4 outputs, 4 selectable inputs/outputs			

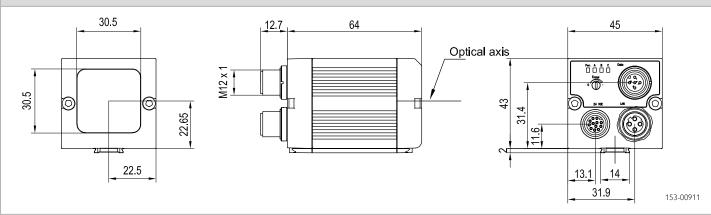
 1 Max, ripple $< 5\,V_{_{\rm SS}}$ $^{-2}$ 80 % air humidity, non-condensing

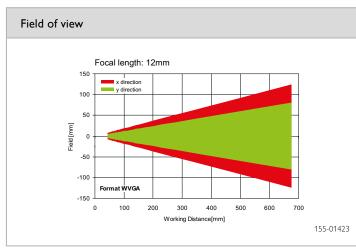
Illumination	Depth of field	Part number	Article number
White	Normal	V10-CR-A1-W12	535-91022
White	Enhanced	V10-CR-A1-W12D	535-91024
Red	Normal	V10-CR-A1-R12	535-91026
Red	Enhanced	V10-CR-A1-R12D	535-91028

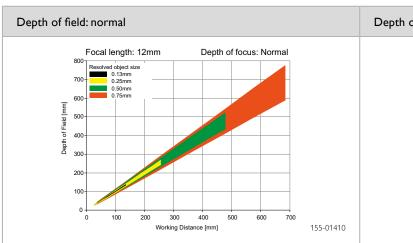


Illumination	Depth of field	Part number	Article number
Infrared	Normal	V10-CR-A1-I12	535-91030
Infrared	Enhanced	V10-CR-A1-I12D	535-91032

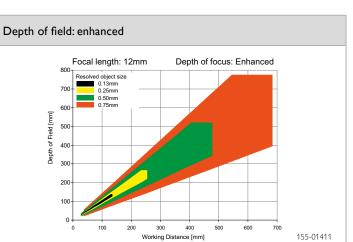
VISOR[®] vision sensor








Accessories	
Connection cables	From Page A-32
Illumination	From Page A-25
Brackets	From Page A-4
Interface accessories	From Page A-36



Version: 10/2013. Subject to changes; diagrams similar

Advanced vision sensor code reading with object detection, 25 mm



PRODUCT HIGHLIGHTS

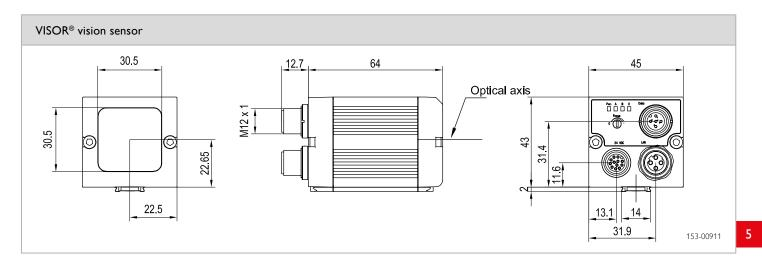
- Can be used for all common 2D codes (ECC 200 data matrix) and common 1D bar codes
- Combination of two functions in one device: code reading and object detection
- Reliable detection of even poorly readable codes under difficult ambient conditions
- Comprehensive tools for flexible and easy connection to PC and PLC environments
- Reading of several similar or differing types of codes in one reading pass

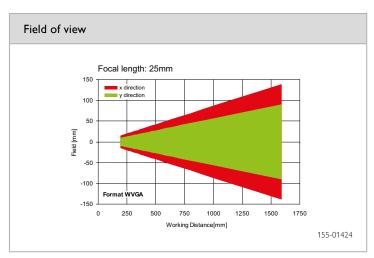
Optical data		Functions		
Resolution	736 × 480 pixels	Number of jobs / detectors	max. 255 / max. 255	
CMOS	1/3", monochrome	Detectors	Pattern comparison, contrast, brightness	
Integrated lens, focal length	25 mm, adjustable focal position		grey level, bar code, data code	
Adjustment range	140 mm to infinity	Properties	X/Y position tracking; pattern comparisor	
ntegrated illumination	White, red, infrared LEDs		teach-in and pattern detection; grey level,	
Minimum field of view, X x Y	18 x 14 mm²		brightness: evaluation of brightness; contrast: evaluation of contrast; bar code: reading of 1D bar codes, EAN, UPC, RSS, 2/5 Interlea- ved, 2/5 Industrial, Code 39, Code 93, Code 128, GS1, Pharmacode, Codabar; data code reading of 2D codes: ECC200, QR code, PDF 417	
		Typical cycle times	Typ, 20 ms pattern comparison; typ, 2 ms brightness; typ, 2 ms contrast; typ, 2 ms grey level; typ, 30 ms bar code; typ, 40 ms data code	
Electrical data		Mechanical data	1	
Operating voltage, +U _B	18 26.4V DC ¹	Dimensions	65 x 45 x 45 mm³ (without plug)	
Current consumption	≤ 120 mA	Enclosure rating	IP 67	
(without illumination and I/O)		Material, housing	Aluminium, plastic	
Current consumption (without I/O)	≤ 200 mA	Material, front screen	Plastic	
Protective circuits	Reverse-polarity protection, U _B / short-circuit protection of all outputs	Ambient temperature: operation	0 +50 °C ²	
Power On Delay	Ca. 13 s after Power on	Ambient temperature: storage	-20 +60 °C ²	
Outputs	PNP / NPN (switchable)	Weight	<u>Ca. 160 g</u>	
Max. output current (per output)	50 mA, 100 mA (pin 12)	— Plug connections	Supply and I/O M12, 12-pin	
Inputs	$\frac{1}{PNP/NPN High > U_{P}-1V, Low < 3V}$	—	Ethernet M12, 4-pin Data M12, 5-pin	
Input resistance	> 20 kOhm	Vibration and impact resistance	EN 60947-5-2	
Encoder input	High > $4V$			
Interfaces	Ethernet (LAN), RS422, RS232, EtherNet/IP			
Inputs/outputs	2 inputs, 4 outputs, 4 selectable inputs/outputs			

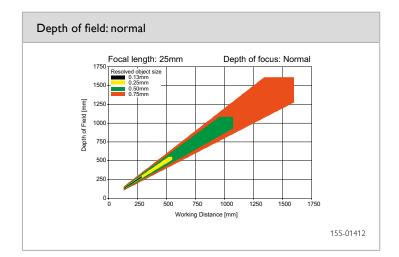
 1 Max, ripple $< 5\,V_{_{SS}}$ $^{-2}$ 80 % air humidity, non-condensing

Illumination	Depth of field	Part number	Article number
White	Normal	V10-CR-A1-W25	535-91084
Red	Normal	V10-CR-A1-R25	535-91085
Infrared	Normal	V10-CR-A1-I25	535-91086









Accessories		
Connection cables	From Page A-32	
Illumination	From Page A-25	
Brackets	From Page A-4	
Interface accessories	From Page A-36	

Advanced vision sensor for code reading with object detection, C-mount





PRODUCT HIGHLIGHTS


- Can be used for all common 2D codes (ECC 200 data matrix) and common 1D bar codes
- Combination of two functions in one device: code reading and object detection
- Reliable detection of even poorly readable codes under difficult ambient conditions
- Comprehensive tools for flexible and easy connection to PC and PLC environments
- Reading of several similar or differing types of codes in one reading pass

Optical data		Functions			
Resolution	736 x 480 pixels	Number of jobs / detectors	max, 255 / max, 255		
CMOS	1/3'', monochrome	Detectors	Pattern comparison, contrast, brightness, grey		
Integrated lens, focal length	C-mount		level, bar code, data code		
Adjustment range	Dependent on lens	Properties	X/Y position tracking; pattern comparison:		
Integrated illumination	None		teach-in and pattern detection; grey level, brightness: evaluation of brightness; contrast:		
Minimum field of view, X x Y	Dependent on lens		evaluation of contrast; bar code: reading of 1D bar codes, EAN, UPC, RSS, 2/5 Interleaved, 2/5 Industrial, Code 39, Code 93, Code 128, GS1, Pharmacode, Codabar; data code: reading of 2D codes: ECC200, QR code, PDF 417		
		Typical cycle time	Typ. 20 ms pattern comparison; typ. 2 ms bright- ness; typ. 2 ms contrast; typ. 2 ms grey level; typ. 30 ms bar code; typ. 40 ms data code		
Electrical data	Electrical data		Mechanical data		
Operating voltage, +U _R	18 26.4V DC ¹	Dimensions	$65 \times 45 \times 45 \text{ mm}^3$ (without plug)		
Current consumption	≤ 120 mA	Enclosure rating	IP 65 ²		
(without illumination and I/O)		Material, housing	Aluminium, plastic		
Current consumption (without I/O)	≤ 200 mA	Material, front screen	Plastic		
Protective circuits	Reverse-polarity protection, $U_{\rm B}$ /	Ambient temperature: operation	0 +50 °C ³		
	short-circuit protection of all outputs	Ambient temperature: storage	-20 +60 °C ³		
Power On Delay	Ca. 13 s after Power on	Weight	Ca. 160 g		
Outputs	PNP / NPN (switchable)	Plug connection	Supply and I/O M12, 12-pin		
Max. output current (per output)	50 mA, 100 mA (pin 12)		Ethernet M12, 4-pin		
Inputs	$\frac{\text{PNP/NPN High} > U_{B}-1 \text{ V, Low} < 3 \text{ V}}{> 20 \text{ kOhm}}$		Data M12, 5-pin FN 60947-5-2		
Input resistance		Vibration and impact resistance	EIN 60947-5-2		
Encoder input Interfaces	High > 4 V Ethernet (LAN), RS422, RS232 EtherNet/IP				
Inputs/outputs	2 inputs, 4 outputs, 4 selectable inputs/outputs				

 1 Max. ripple < 5 V_{ss} 2 With LPT45 C-mount protective casing 3 80 % air humidity, non-condensing

Part number	Article number
V10-CR-A1-C	535-91033







	LO C 8	LO C 12	LO C 16	LO C 25	LO C 50
Focal length	8 mm	12 mm	16 mm	25 mm	50 mm
Article number	526-51513	526-51514	526-51515	526-51516	526-51113

Accessories	
Connection cables	From Page A-32
Illumination	From Page A-25
Lenses	From Page A-23
Brackets	From Page A-4
Interface accessories	From Page A-36